

PRODUCT INFORMATION & INSTALLATION GUIDE 2025

Airius Model 15 'Short' DESIGNER SERIES EX-D-15-SP-SH-230



www.airius.co.uk



EX-D-15-SP-SH-230

Product Information & Installation Guide DESIGNER SERIES - Model 15 'Short'

SHORT

	333 mm(12.7 in)	
436 mm (17.2 in)		299 mm
Free	ging units can be angled up	(11.8 in)
AGE H	leating	Cooling
idhtha-	Jp to 5.5 m (18 ft) Jp to 5 m (16 ft) Jp to 74 m² (800 ft²)	Up to 4 m (13 ft) Up to 3.5 m (11 ft) Up to 36.8 m ² (400 ft ²)
	only and can change sub se contact Airius.	ject to application. For more
2		

PRT DIMENSIONS AND PROPERTIES

MOTOR

COVER

Ceiling H

PSC - Permanent Split Capacitor motor 230 Volt @ 50 Hz

OPERATING TEMPERATURES

Operating Temperature Thermal Cut Off = -20°C (-4°F) to 70°C (158°F) = 70°C (158°F)

HOUSING

Aluminium powder coated

Internal PC/ABS Resin fixed blade stator, nozzle and cowl

Applicable to Titan Series Upgrade - Chemical resistant ABS resin housing and stator blades with stainless steel fixings

INGRESS PROTECTION

IP55 Rated

UNIT SIZE
Weight:
Height to Rim:
Total Height:

MOTOR

Diameter:

Watts*:	
RPM*:	
L/S*:	
m³/hr:	
Centre Line Velocity ¹ :	
AMPS*:	

299 mm (11.8 in) 436 mm (17.2 in) 333 mm (13.2 in)

5.4 kgs (12 lbs)

230V @ 50 Hz

17.4
1154
127 (269 CFM)
457
2.33 m/s @ 3 m
0.07

*Motor data provided by motor manufacturer and is subject to change at anytime *Velocity profile tested in situ

NOISE LEVELS

Sound Pressure Level

= 28.9 dB(A)

Calculated from nozzle of unit to head height when installed at maximum ceiling height

For additional noise level information contact Airius

COLOUR

Cool gray 2C - Off white as standard

Can be tailor painted to your colour specifications

Titan Series Upgrade - Off white as standard

ACCESSORIES & OPTIONS

Optional speed controls allow for variable output from Airius unit.

1 AMP and 5 AMP controls available

Air & Surface Purification - Used to mitigate contaminants:

- PHI kit - Photohydroionization - Advanced oxidation technology

For horizontal installations Airius recommend the use of a cradle, a second cable or a rod attachment to support the fan nozzle

WARRANTY

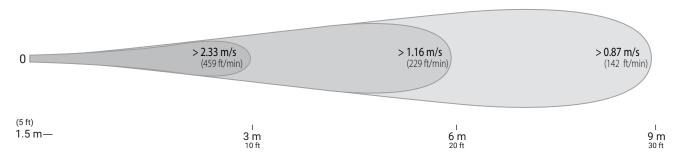
5 years parts and workmanship from shipping date 120 day money back guarantee (T's & C's apply)



Product Information & Installation Guide DESIGNER SERIES - Model 15 'Short'

VELOCITY PROFILE

1.5 m—



UNIT PLACEMENT

PREPARATION

Install electrical circuit(s) and outlet(s) in accordance with national and local electric codes.

Outlets should generally be mounted vertically unless a "twist/locking" type is being used.

Wall switch may be installed in circuit to disable power and prevent electrical hazards when servicing.

Confirm electrical continuity of Airius unit on the ground before permanently mounting in the ceiling.

MAINTENANCE

Frequency of cleaning will vary by application and environment.

You may clean the plastic housing with a damp warm cloth, using mild household detergents.

Do not use petroleum products, thinners or solvents to clean any part of the Airius unit.

If the Airius unit fails, contact manufacturer.

MATERIALS & PROPERTIES

Constructed from recyclable materials.

The stator and fan blades are fire rated 5VA materials.

Power cord is a 1.8 m, 3 wire, 1.02 mm diameter 300VAC rated electrical cord - CE/EU compliance rated as HO5VV (PLUG NOT SUPPLIED).

Single phase, shaded pole, single speed, axial motor.

Motor is thermally protected. Shutoff is at 110°C & reset is at 90°C.

No lubrication required. Bearings are sealed.

OPERATION

Designed to operate 24 hours-a-day, 7 days-a-week to maintain air circulation/thermal equalization/humidity equalization.

Use optional speed control to fine tune RPM if needed.

INSTALLATION

Do not hard connect fans in excess of 10 kgs unless agreed with Airius prior to Installation. When attaching it is preferred if some chain or cable is used between fan and the support. However it is not imperative.

Hang from the ceiling, typically 300 mm (12") - 450 mm (18") from the roof deck to fan intake.

Chains MUST be secured from 2 fixing points at a minimum of 45° angle to ensure unit does not spin during operation.

For cooling applications fans can be installed slightly lower. Contact Airius for design details and assistance.

The Airius unit performs best when air column from the nozzle is unimpeded to the floor.

The Airius unit should not be mounted directly in front of heat ducts, vents or any other high heat source.

Use professionally installed hardware, capable of supporting a minimum of five times the weight of the fan unit.

Hardware to hang the unit includes but is not restricted to: Hooks, chains, cables, carabiners, bridle rings, beam clamps and bolts.

Density of the placement is directly related to the effectiveness, performance and savings.

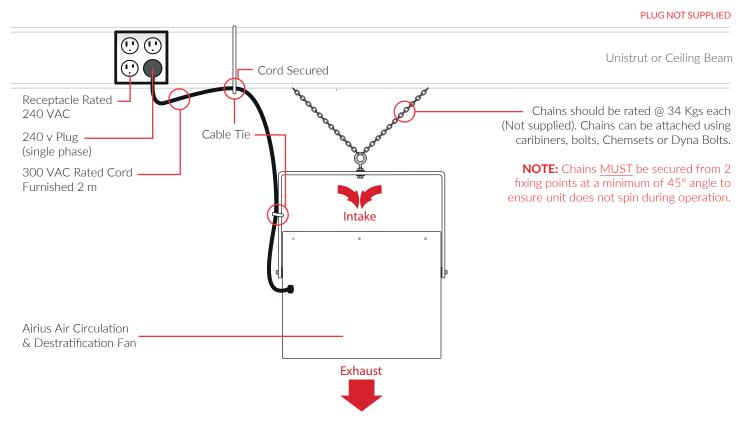
Mount out of reach from people and animals.

Floor plans, mezzanines, office locations, machinery, people placement, plumbing, lighting, duct work, electrical systems, natural light/air systems, cranes, doors, windows, ventilation and fire suppression systems are all factors in properly locating the Airius system within the ceiling.

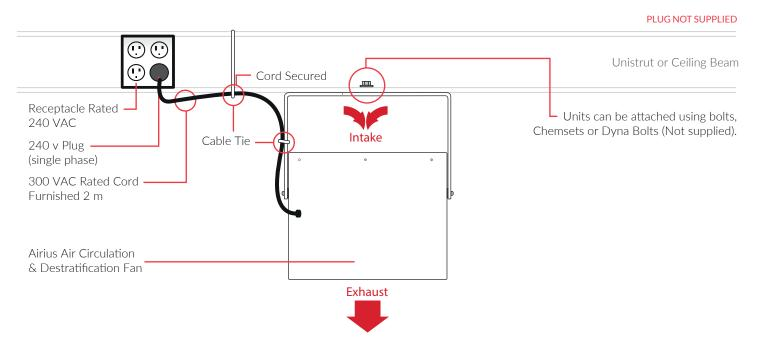


Product Information & Installation Guide DESIGNER SERIES - Model 15 'Short'

CHAIN HUNG (STRAIGHT)

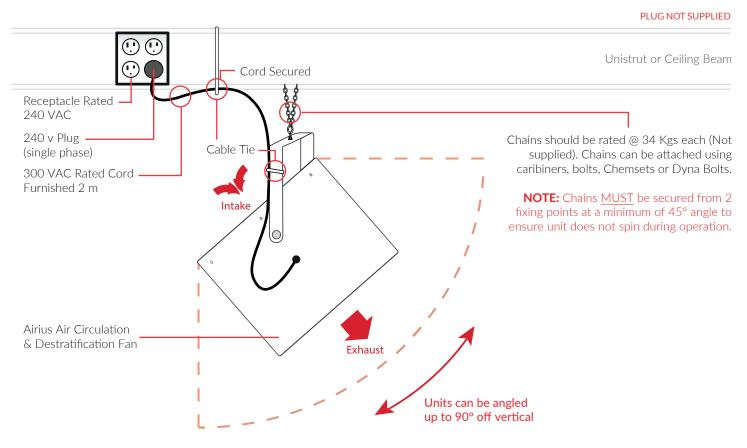


CEILING FIXED (STRAIGHT)



Product Information & Installation Guide DESIGNER SERIES - Model 15 'Short'

CHAIN HUNG (ANGLED)



CEILING HUNG (ANGLED)

PLUG NOT SUPPLIED Cord Secured Unistrut or Ceiling Beam $(\cap$ Receptacle Rated Units can be attached using bolts, 240 VAC Chemsets or Dyna Bolts (Not supplied). 240 v Plug Intake (single phase) Cable Tie 300 VAC Rated Cord Furnished 2 m Airius Air Circulation & Destratification Fan Exhaust Units can be angled up to 90° off vertical



Airius Europe, Middle East & Asia

Airius Europe Ltd Holwell Farm, Cranborne Dorset BH21 5QP, UK Tel - +44 (0) 1202 554200 Email - info@airius.co.uk Web - www.airius.co.uk

Airius Americas

Email - Info@airiusfans.com Web - www.airiusfans.com

Airius Oceania & S.E. Asia

Email - info@airius.com.au Web - www.airius.com.au

USA and foreign Patents granted to AIRIUS LLC, USA, further patents pending. AIRIUS & AIRIUS SYSTEMS is the copyright property of AIRIUS LLC, USA. All material issued by, or emanating from, Airius Europe Ltd is the Copyright property of Airius Europe Ltd, UK.

